

TITLE **CONCEALED ROD CRASH BAR PR-7085 SERIES EXIT DEVICE**

4:07

SUB TITLE **KEY CONTROLLED OUTSIDE TRIM LOCKING HANDLE FOR** PR7085, PR7085P & PR7100 EXIT DEVICES



Key Controlled Outside trim for use with PR7085, PR7085P, and PR7100 concealed rod Panic Devices.

Uses Axim screw in Mortice cylinder with MS type CAM.

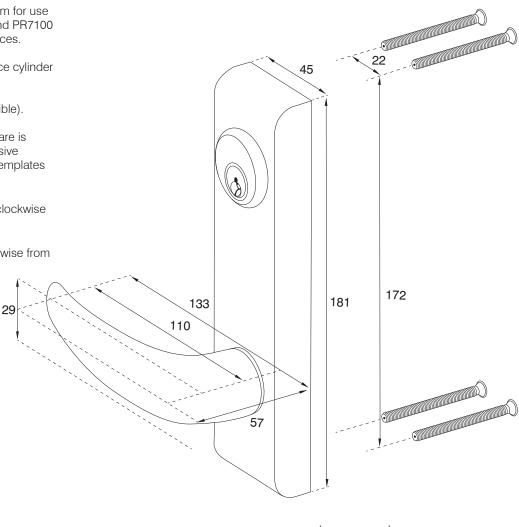
Not handed. (Field reversible).

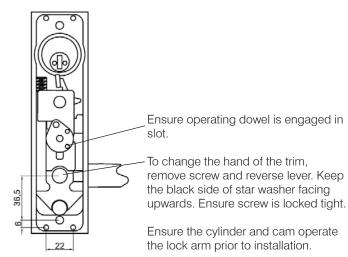
All Axim Panic Exit Hardware is supplied with comprehensive instructions and full size templates for ease of installation.

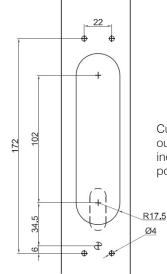
Handle rotation 45° anti-clockwise from centre. OR

Handle rotation 45° clockwise from centre.

See 4:08 for lock fitment.







Cutting Prep to fit to outer face. Dashed lines indicate panic exit position (34.5 & 6).

(TPG)	•
The Parkside Group Ltd	
\sim	

The Parkside Group Ltd The Willow Centre

17 Willow Lane, Mitcham, Surrey, CR4 4NX Tel: 020-8685 9685 Fax: 020-8646 5096 Email: axim@parksidegroup.co.uk Web Site: www.axim.co.uk

SCALE	NTS @A4
DATE	JULY 2017

Ø4

For scaled technical or CAD drawings, please contact AXIM.



TITLE CONCEALED ROD CRASH BAR PR-7085 SERIES EXIT DEVICE

(

SHEET No.

4:08

Door Stile

SUB TITLE LOCKING HANDLES DETAILS AND DIMENSIONS LH-725 AND PR-7085 FABRICATION DETAIL

Locking Handle

Pin Length

0		LH-725	P = 6 mm	46mm
		LH-730	P = 9 mm	49mm
		LH-740	P = 14 mm	54mm
	27	LH-745	P = 27 mm	67mm
			SCALE N	TS @A4
TPG	he Parkside Group Lt	.u		JLY 2017
The Parkside Group Ltd	The Willow Centre 17 Willow Lane, Mitcham, Surrey, CR4 4NX Tel: 020-8685 9685 Fax: 020-8646 5096			
Tel: 020-8685 9685 Fax: 020-8646 5096 Email: axim@parksidegroup.co.uk			For scaled technical or CAD drawi	

Email: axim@parksidegroup.co.uk Web Site: www.axim.co.uk

For scaled technical or CAD drawings, please contact AXIM.